

Stripe

Table of Contents

- 1 About Stripe
- 2 Credit Card Processing Features
- 3 Installing Stripe
- 4 Possible Issues

About Stripe


Stripe is a global payment gateway built for developers. Learn more about Stripe on their website at <https://stripe.com/>

Credit Card Processing Features

Local Storage	Token Storage	Process	Refund	Void
YES	YES *	YES	YES	YES


* With Token Storage, credit card details pass through Blesta to Stripe's API. Blesta never stores the credit card number.

Legacy Gateway

 We recommend using the newer [Stripe Payments](#) gateway instead of this one, for Strong Customer Authentication (SCA) compliance.

Installing Stripe

To install the Stripe payment gateway, visit [Settings] > [Company] > [Payment Gateways] > Available, and click the "Install" button for Stripe.




Stripe (ver 1.5.0)

Author: Phillips Data, Inc.

Supports: Credit Card, Credit Card offsite

Install

A message will be displayed, indicating that the payment gateway was successfully installed.

 The gateway was successfully installed.

Manage Stripe

Gateway Options

API Secret Key

?

☐ Store Card Information Offsite

?

Accepted Currencies

☐ AED - add currency

☐ AMD - add currency

☐ ARS - add currency

☐ AZN - add currency

☐ BDT - add currency

☐ BMD - add currency

☐ BRL - add currency

☐ BZD - add currency

☐ CHF - add currency

☐ COP - add currency

☐ CZK - add currency

☐ DOP - add currency

☐ EGP - add currency

☐ FJD - add currency

☐ GEL - add currency

☐ GNF - add currency

☐ HKD - add currency

☐ HTG - add currency

☐ ILS - add currency

☐ JMD - add currency

☐ KGS - add currency

☐ KRW - add currency

☐ LAK - add currency

☐ LRD - add currency

☐ LVL - add currency

☐ MGA - add currency

☐ MOP - add currency

☐ MVR - add currency

☐ MYR - add currency

☐ NGN - add currency

☐ NPR - add currency

☐ PEN - add currency

☐ PKR - add currency

☐ QAR - add currency

☐ RUB - add currency

☐ SBD - add currency

☐ SGD - add currency

☐ SOS - add currency

☐ SVC - add currency

☐ TJS - add currency

☐ TTD - add currency

☐ UAH - add currency

☐ UYI - add currency

☐ VND - add currency

☐ XAF - add currency

☐ XPF - add currency

☐ ZMW - add currency

☐ AFN - add currency

☐ ANG - add currency

☒ AUD

☐ BAM - add currency

☐ BGN - add currency

☐ BND - add currency

☐ BSD - add currency

☐ CAD - add currency

☐ CLP - add currency

☐ CRC - add currency

☐ DJF - add currency

☐ DZD - add currency

☐ ETB - add currency

☐ FKP - add currency

☐ GIP - add currency

☐ GTQ - add currency

☐ HNL - add currency

☐ HUF - add currency

☐ INR

☐ JPY

☐ KHR - add currency

☐ KYD - add currency

☐ LBP - add currency

☐ LSL - add currency

☐ MAD - add currency

☐ MKD - add currency

☐ MRO - add currency

☐ MWK - add currency

☐ MZN - add currency

☐ NIO - add currency

☐ NZD - add currency

☐ PGK - add currency

☐ PLN - add currency

☐ RON - add currency

☐ RWF - add currency

☐ SCR - add currency

☐ SHP - add currency

☐ SRD - add currency

☐ SZL - add currency

☐ TOP - add currency

☐ TWD - add currency

☐ UGX - add currency

☐ UZS - add currency

☐ VUV - add currency

☐ XCD - add currency

☐ YER - add currency

☐ ALL - add currency

☐ AOA - add currency

☐ AWG - add currency

☐ BBD - add currency

☐ BIF - add currency

☐ BOB - add currency

☐ BWP - add currency

☐ CDF - add currency

☐ CNY - add currency

☐ CVE - add currency

☐ DKK - add currency

☐ EEK - add currency

☐ EUR

☐ GBP

☐ GMD - add currency

☐ GYD - add currency

☐ HRK - add currency

☐ IDR - add currency

☐ ISK - add currency

☐ KES - add currency

☐ KMF - add currency

☐ KZT - add currency

☐ LKR - add currency

☐ LTL - add currency

☐ MDL - add currency

☐ MNT - add currency

☐ MUR - add currency

☐ MXN - add currency

☐ NAD - add currency

☐ NOK - add currency

☐ PAB - add currency

☐ PHP - add currency

☐ PYG - add currency

☐ RSD - add currency

☐ SAR - add currency

☐ SEK - add currency

☐ SLL - add currency

☐ STD - add currency

☐ THB - add currency

☐ TRY - add currency

☐ TZS - add currency

☐ USD

☐ VEF - add currency

☐ WST - add currency

☐ XOF - add currency

☐ ZAR - add currency

Update Settings

Enter the details provided by Stripe.

Field Name	Description
API Secret Key	Enter your API Secret Key. This is the API Secret Key provided by Stripe or your merchant account provider.
Store Card Information Offsite	Check to store card details with Stripe and not encrypted within Blesta. (Recommended)
Accepted Currencies	<div>Check the currencies that you would like to be processed through this payment gateway.</div> <div>The following currencies are available:</div> <div>AED, AFN, ALL, AMD, ANG, AOA, ARS, AUD, AWG, AZN, BAM, BBD, BDT, BGN, BIF, BMD, BND, BOB, BRL, BSD, BWP, BZD, CAD, CDF, CHF, CLP, CNY, COP, CRC, CVE, CZK, DJF, DKK, DOP, DZD, EEK, EGP, ETB, EUR, FJD, FKP, GBP, GEL, GIP, GMD, GNF, GTQ, GYD, HKD, HNL, HRK, HTG, HUF, IDR, ILS, INR, ISK, JMD, JPY, KES, KGS, KHR, KMF, KRW, KYD, KZT, LAK, LBP, LKR, LRD, LSL, LTL, LVL, MAD, MDL, MGA, MKD, MNT, MOP, MRO, MUR, MVR, MWK, MXN, MYR, MZN, NAD, NGN, NIO, NOK, NPR, NZD, PAB, PEN, PGK, PHP, PKR, PLN, PYG, QAR, RON, RSD, RUB, RWF, SAR, SBD, SCR, SEK, SGD, SHP, SLL, SOS, SRD, STD, SVC, SZL, THB, TJS, TOP, TRY, TTD, TWD, TZS, UAH, UGX, USD, UYI, UZS, VEF, VND, VUV, WST, XAF, XCD, XOF, XPF, YER, ZAR, ZMW</div>

When finished, click "Update Settings" to save the details. You have successfully installed and configured Stripe!

Possible Issues

Issue 1: My payments are not processed, in the gateway log under Tools > Logs > Gateway, I see an error for Stripe that says:

|

Sending credit card numbers directly to the Stripe API is generally unsafe. To continue processing use Stripe.js, the Stripe mobile bindings, or Stripe Elements. For more information, see <https://dashboard.stripe.com/account/integration/settings>.

Resolution 1: As of October 2017, Stripe has started sending an error message for all new customer accounts created after Oct 9th, 2017. This is because of Stripe's new tokenization integration requirements. Please enable "Process payments unsafely" within Stripe under Business Settings > Integration. See the screenshot below:

